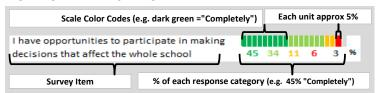
SOUTH LOOP

MY VOICE, MY SCHOOL Parent/Guardian Survey 2016 Report

HOW TO READ THIS REPORT



MEASURE SCORES

Scores are calculated by aggregating the response items in that measure, giving more weight to those reponse items that are harder to agree with.

• Because schools are compared to other schools in the district, performance may be labeled "weak" despite having a majority of positive responses to individual items.

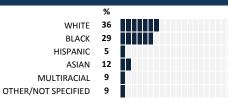


RESPONSE RATE

My School's Response Rate 38%

- Results not reported for schools with a response rate less than 30%.
- · Response rate estimated by dividing the school's April 2016 enrollment by total number of children parents report having at the school.

SURVEYED PARENT RACE



SCHOOL RECOMMENDATION

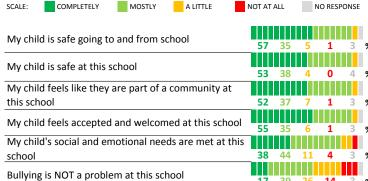
How likely are parents to recommend this school, on a scale of 1 to 10?

My School's Average Score

8.1

SCHOOL SAFETY

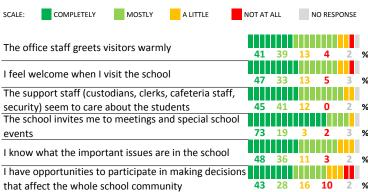
How much do you agree with the following statements about your child's school?



SCHOOL COMMUNITY

My School's Score	32	WEAK
-------------------	----	------

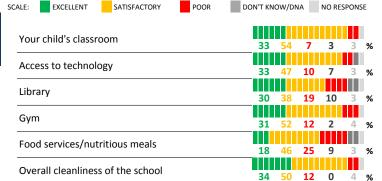
How much do you agree with the following statements about your child's school?



QUALITY OF FACILITIES

My School's Score	1	VERY WEAK
-------------------	---	-----------

How would you rate the quality of the following facilities at your school?



PARENT-TEACHER PARTNERSHIP

My School's Score	4	VERY WEAK
-------------------	---	-----------

My School's Score	4	VERY WEAK				
How much do you agree with the following stateme	nts aboเ	ıt yoı	ır chi	ld's		
teacher?						
SCALE: COMPLETELY MOSTLY A LITTLE	NOT AT	ALL	N	IO RESE	ONSE	
The teacher(s) respects me						
	70	21	4	2	2	%
The teacher(s) does his or her best to help my child						
learn	60	32	5	1	2	%
The teacher(s) always has my child's best interest in)					
mind	56	33	7	1	3	%
I am comfortable sharing my concerns with this						
teacher(s)	67	23	5	3	2	%
My child can learn a lot from this teacher(s)						
	63	28	6	0	3	%
My child will be more successful as an adult because	e III					
of this teacher(s)	47	34	14	3	2	%
The teacher(s) let me know what they are working						
on in class	42	27	18	10	2	%
The teacher(s) contacts me personally to discuss my	/					
child (strengths, weaknesses)	36	21	19	21	3	%
The teacher(s) provides suggestions for how to						
support my child in school	36	27	20	14	3	%

ADDITIONAL ITEMS

How much d	o you agree with th	e following statements?

	SCALE:	COMPLETELY	MOSTLY	A LITTLE	NOT AT ALL	NO RESPONSE	
,							
I'm happy with my child's summer learning							
,	opportur	nities.			35 35 1	.9 7 4 %	
I feel like grading practices in this school are fair							
,	Heerinke	feel like grading practices in this school are fair				LO 4 3 %	
The children at this school respect the school staff							
,	THE CHIL	ii eii at tiiis sciio	or respect til	e scrioor star	46 43	6 2 3 %	
	School ID -	609990	Networ	k - ISP			

